

Insights into Life & Health reinsurance

A spotlight on Contractual Service Margin, Risk Adjustment and Reinsurance Service Result

Claude Chèvre, Member of the Executive Board 26th International Investors' Day 2023 Berlin, 12 December 2023



Agenda

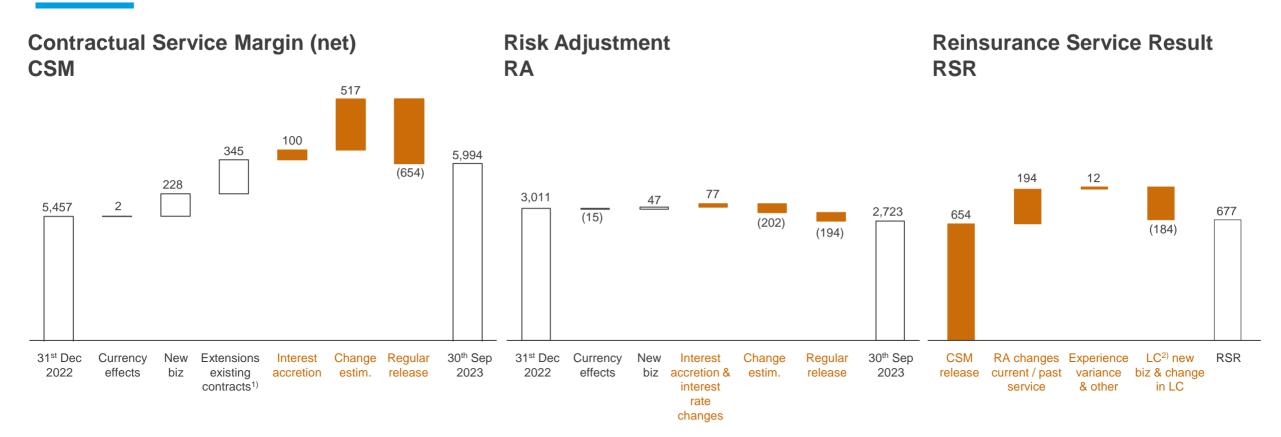
Impact of various cash flow scenarios

2 Development of CSM & RA

3
Key takeaways



The main components of the CSM, the RA and the RSR Q1-Q3/2023



All figures in m. EUR



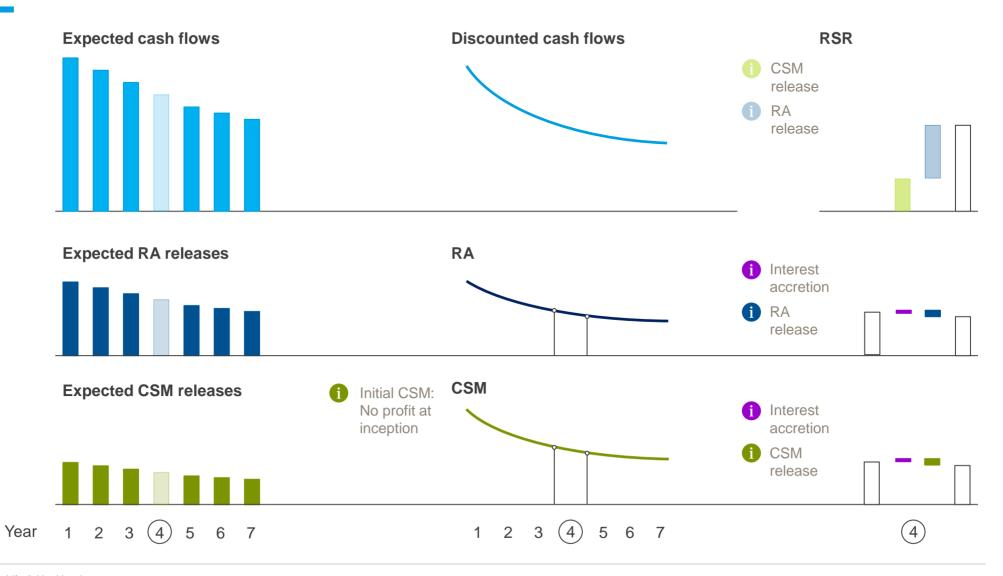
¹⁾ Extensions on existing contracts only partly reflected in new business CSM 2) LC: Loss component

somewhat diµerent

The impact of various cash flow scenarios – an illustration

Best estimate scenario

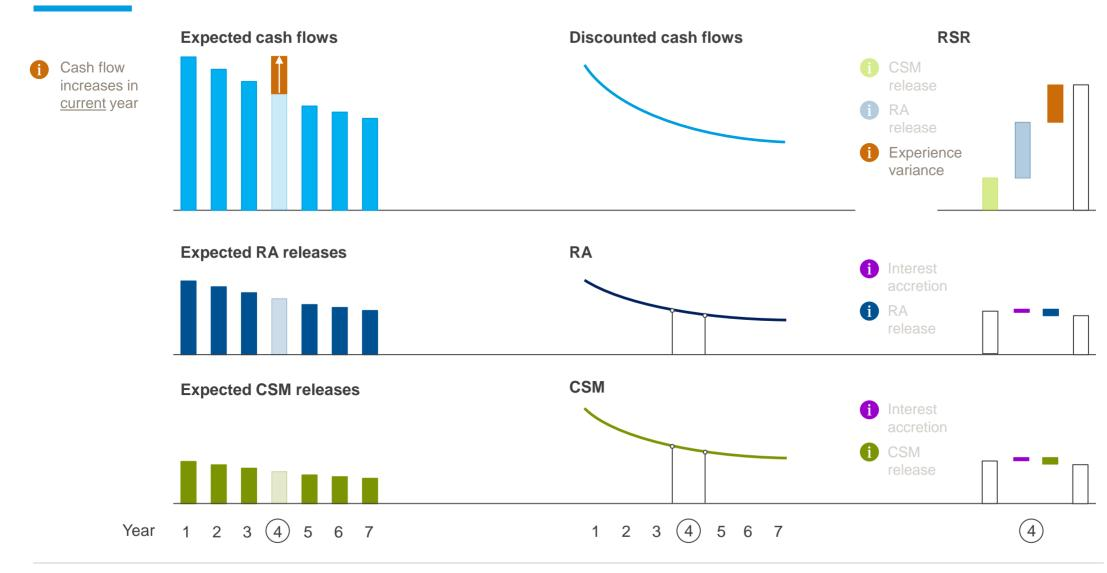
RSR equal to the sum of CSM release and RA release





Positive (negative) experience variances

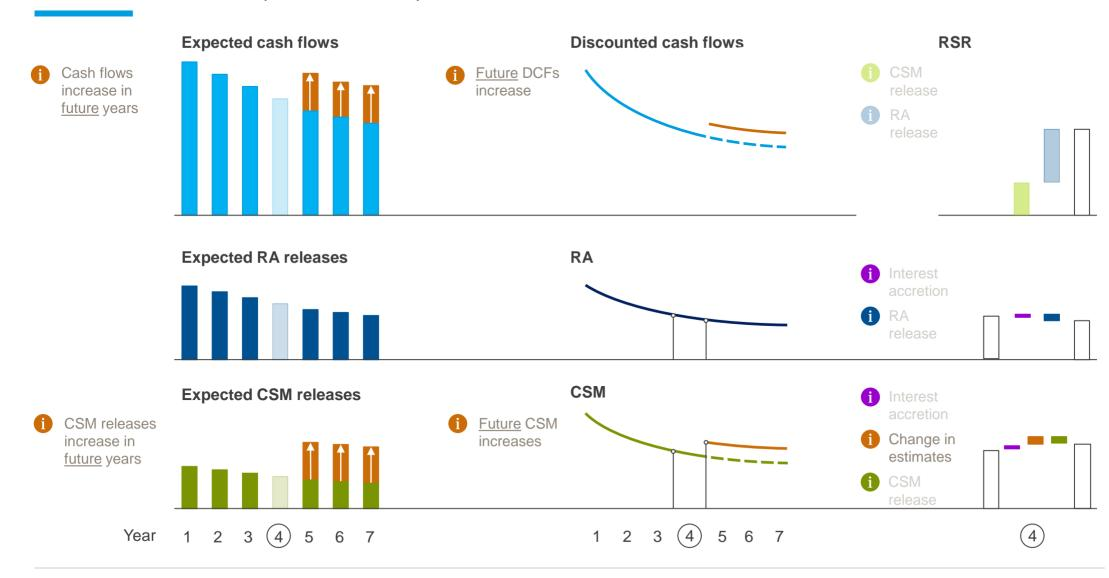
RSR positively (negatively) affected by the same amount





Future cash flows expected to improve (deteriorate)

RSR increases (decreases) in the future



Future cash flows expected to strongly deteriorate

RSR reduced by the resulting Loss Component

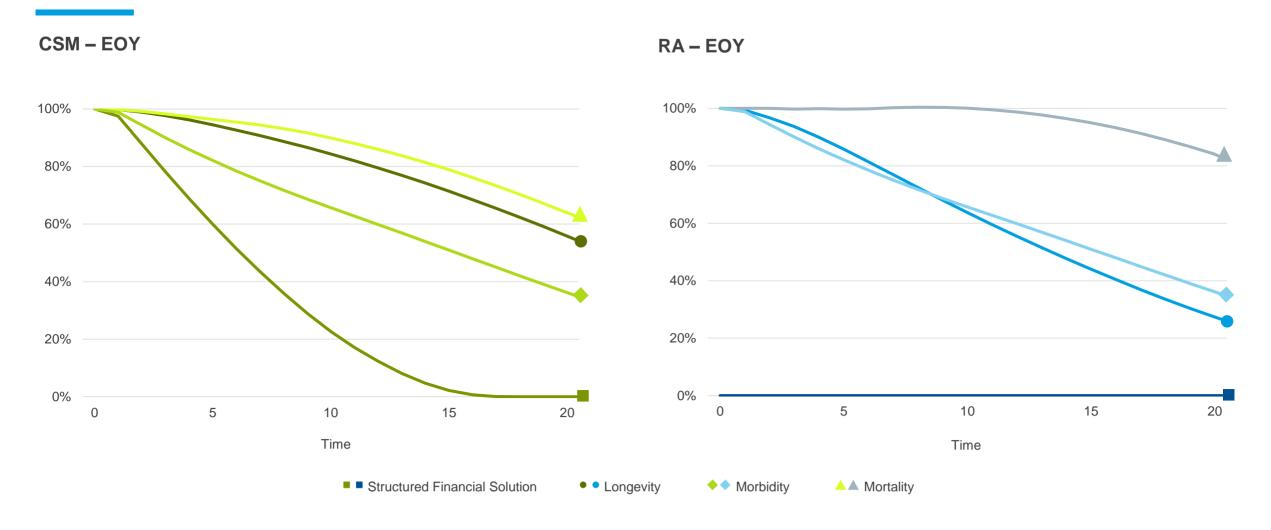
Expected cash flows Discounted cash flows **RSR** Cash flows Future DCFs RA decrease decrease stronaly in Change in future vears loss component **Expected RA releases** RA **CSM Expected CSM releases** CSM releases Future CSM Change in decrease to decreases estimates zero in future years (4)Year





Development of CSM & RA – best estimate scenario

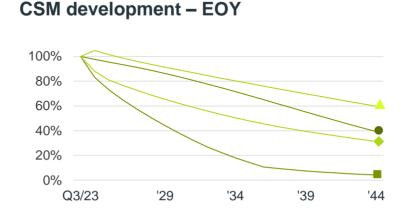
CSM & RA: expected development for concrete new treaties Different patterns for each reporting category

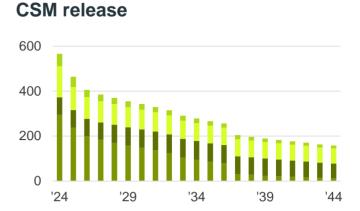




CSM & RA: expected development excluding new biz Declining releases over time



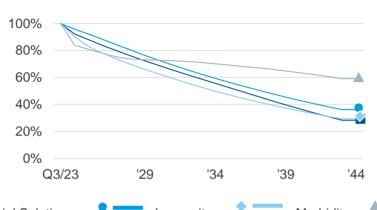




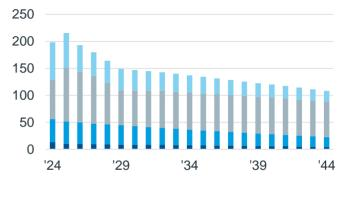
RA composition



RA development – EOY



RA release



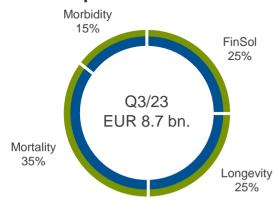




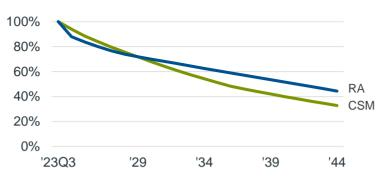
All figures in m. EUR if not stated otherwise

CSM & RA: expected development including new biz Increasing releases over time

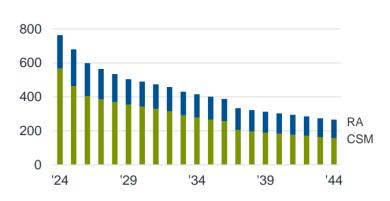
Inforce composition



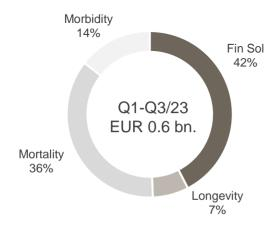
Inforce development – EOY



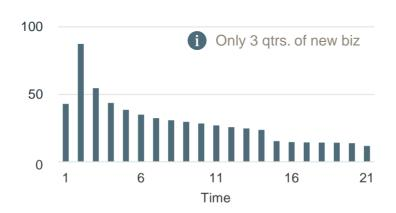
Inforce releases



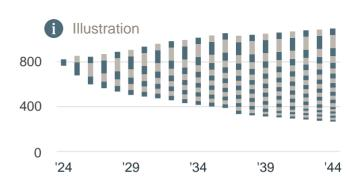
New biz composition



2023 new biz releases - EOY



Inforce & new biz releases



All figures in m. EUR if not stated otherwise



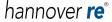
3

Key takeaways

Key takeaways

- Future Reinsurance Service Result for each year consisting mainly of released CSM and RA
- Current year deviations and future major negative changes A realised in current year's Reinsurance Service Result
- A Different release patterns for CSM and RA according to business types written
- Present values of EUR 6.0 bn. (CSM) and 2.7 bn. (RA) released in the coming years
- A Reinsurance Service Result in excess of EUR 850 m. expected for vear 2024
- Future new business expected to more than compensate reduction in annual releases of inforce portfolio





hannover **re**®